COLOR





3601 E Princess Anne Rd., Norfolk, VA 23502

Tel: (757) 455-8989, Fax: (757) 455-8987

www.influancehaircare.com

CONTENTS

COLOR

SEMI-PERMANENT PIGMENT COLOR	04
ARTISTIC SEMI-PERMANENT HAIR COLOR	06
ARTISTIC PERMANENT HAIR COLOR	08
PROFESSIONAL CREME DEVELOPER	12
PROFESSIONAL POWDER LIGHTENER	13
COLOR CHARTS	14
FAQS	15





This semi-permanent color has natural macadamia nut oil extract purified. It protects your hair while delivering brilliant tones. Artistic semi-color gives endless opportunities for creative coloring.

SIZES: 7.07oz


PROCESS

Up to 20 minutes on dry or wet hair.

- Infused with Macadamia Oil
- Ammonia/ peroxide free
- Safe to use same day as relaxer
- Vibrant, long lasting
- Fashion colors
- For a more vibrant color use on prelightened hair

MIX: POUR COLOR INTO BOWL, NO DEVELOPER NEEDED









Be creative and customize your own colors with easy-touse gels. Available in 12 shades, this conditioning formula is gentle enough to use after relaxer. It enhances dull, lifeless hair and leaves your hair with a vibrant sheen and rich, long-lasting color

SIZES: 8oz

PROCESS

Leave on for 20-25 minutes. For maximum penetration, place the client under the dryer for 30 minutes. No heat required.

- Semi-Permanent
- Vibrant Sheen
- Safe to Use After Relaxer





This innovative, dual action, ammonia free formula serves as a permanent and Demi Permanent hair color. The Macadamia oil gives your hair color a richer tone and stay true color results. It is excellent at covering gray hair and lasts much longer.


SIZES: 2oz

PROCESS

Up to 60 minutes, without heat.

- Ammonia Free
- Infused with Macadamia Oil
- Demi permanent and permanent all in one tube
- Excellent gray coverage





Note: The SPECIAL BLONDE series shades are not target colors. They should be used for maximum lift and tonal control.

5RC

LIGHT RED COPPER

BROWN

FORTIFYING TONER

- The toners must be applied to pre-lightened hair, level 9-10
- Apply the toner on clean, dry hair
- Processing time is between 10-15 minutes.
- BC (blonding crēme) Use to pre lighten hair at a ratio of 1:2 (1 part blonding crēme and 2 parts developer)
- To obtain an extra level of lift, BC can be mixed with our 11 and 12 series at a ratio of 1+1+2 (1 part color, 1 part BC and 2 parts developer)

SPECIAL BLONDE

- The SPECIAL BLONDE series shades should not be used on natural hair darker than level 6
- The SPECIAL BLONDE series shades must be mixed with 30 or 40 volume Macadamia Oil developer.
- The processing time is between 45-60 minutes.
- When adding blonding cream, you can substitute up to 50% of the shade with the Blonding Cream to obtain up to an extra level of lift

ULTRA BLONDE

- The ULTRA BLONDE series shades offer maximum lift and toning in a single process, achieving the lightest possible blondes without pre-lightening.
- The ULTRA BLONDE series shades can be used on level 5. Optimal results on level 6 and lighter.
- The processing time is between 60-75 minutes. However, must be processed 75 minutes for maximum lift.
- Do not apply on pre-lightened hair.
- Always cover hair with a plastic cap.
- Apply color generously for optimal lift.
- To obtain up to an extra level of lift, you can substitute up to 50% of the shade with the Blonding Cream Violet (BCV).





Achieve long-lasting color with Inflúance Professional Crème Developer. Its creamy consistency allows for even coverage and effortless bowl-and-brush application. It is also perfect for use with all powder and liquid lighteners.

8V - 20V - 30V - 40V For demi use the 8V Developer For permanent use the 20V, 30V, or 40V

SIZES: 32oz

PROCESS

Up to 30 minutes. For maximum gray coverage, or for high lift blondes, process up to 45 minutes.

- Protective Conditioners
- Creamy Consistency






Create optimal highlights, streaks, and special lightening effects with this Professional Powder Lightener. Its dust-free formula is rich with active, hair-protecting ingredients delivering a quality lightening process. It is great for lifting natural and artificial hair color.

SIZES: 18oz

PROCESS

DO NOT EXCEED 50 MINUTES. No heat required. Mix one heaped spoon of Influence Professional Powder Lightener with 2 oz. of Influence Professional Creme Developer of choice.

- Safe on relaxed hair up to 30V
- Great for cap highlighting, foiling, balayage, pre-lightening hair
- Dust free, ultra fast, odorless, gentle



NATURAL LEVELS	UNDERLYING PIGMENTS		
DARK RED BROWN	1: BLACK		
RED BROWN	2: VERY DARK BROWN		
RED	3: DARK BROWN		
RED ORANGE	4: MEDIUM BROWN		
ORANGE RED	5: LIGHT BROWN		
ORANGE	6: DARK BLONDE		
YELLOW ORANGE	7: MEDIUM BLONDE		
YELLOW	8: LIGHT BLONDE		
PALE YELLOW	9: VERY LIGHT BLONDE		
EXTRA PALE YELLOW	10: EXTRA PALE BLONDE		

UNDERLYING PIGMENTS

It is important to consider the underlying pigments when lifting natural hair color. Color lifting exposes the underlying pigments which must either be neutralized or balanced to obtain the desired result.

NATURAL LEVELS & CONTRIBUTING PIGMENTS

The contributing pigment is the underlying warmth of every natural hair color level. The hair's contributing pigment is exposed during lightening and affects the final color result. The existing contributing pigment can either be enhanced or neutralized, depending on the result desired and the formulation used.

DESIRED LEVEL —	NEW DIFFERENCE +	PERCENTAGE	TONE	TONE	DEVELOPER
NATURAL LEVEL NEW DIFFERENCE	FORMULA	30% - 50%	1	2	20VOL (6%)
DL 6 - N	IL 2 = ND4	50% - 100%	1	1	20/01 (6%)

COLOR FORMULATIONS PART 1:

- You can make 2N by mixing equal parts of 1N and 3N
- \bullet You can make 6N by mixing 11/2 parts of 5N and 1/2 of 8N

ND4 + DL 6= 10 - PART 1 OF YOUR FORMULA

- You can make 7N by mixing 11/2 parts of 8N and 1/2 part 5N
- You can make 9N by mixing equal parts of 8N and 10N
- You can make 10v by 1 part 20v and 1 part Influence Multiplex Conditioner

COLOR FORMULATION PART 2:

GDEV HAID | NATURAL | |

- Select your tone
- Do you want to cancel or enhance tones?
- To cancel unwanted tones choose a color opposite of the tone you want to cancel on the color wheel